# Innovative Al Tools for English Language Teachers: The Future is Now

Nina Ginsberg
Griffith English Language Institute (GELI)







# **Diversity & Inclusion**



English language use

**Ethnicity** 

Age

Religion

**Politics** 

Culture

Gender

**Diff-Abilities** 

**GPA** results

Physical attributes

**Emotional state** 

Identity/Orientation

Family Structure

Employment status

Race

Nationality

Neuro diverse

SES status

Personality

Experiences

Living conditions

Historical biography

Skills and Competencies

Educational background

Thinking and learning styles

Personal perspectives/beliefs

How well you ride a bike

Amount of imaginary friends



All are welcome, safe and valued in my sessions

#### My blog: Bicycles Create Change.com



For more info and Al links go to: EA PD Fest 2023 - Fri 17<sup>th</sup> March 2023



# Al in the English language classroom





#### A quick note about these Al tools

- No CHATGPT
- A few quick and easy examples to get started
- All free some emails
- EAL range of skills, levels, scalability & transferability
- Limitations
- See other similar tools



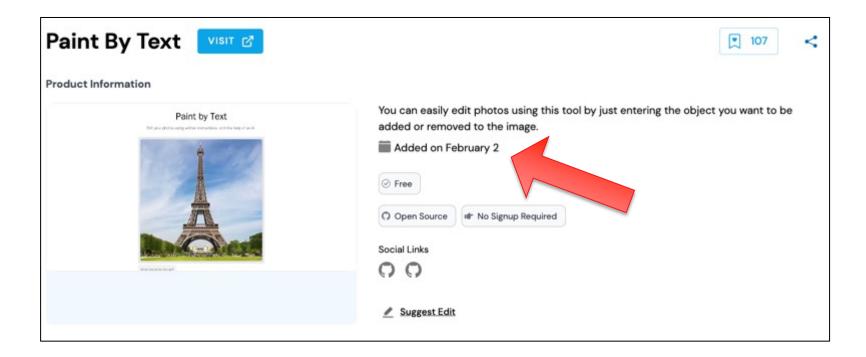




# PAINT BY TEXT Al Photo Edit



#### **Paint by Text**



#### **Paint by Text**







Paint by Text: <a href="http://bit.ly/3Tc494b">http://bit.ly/3Tc494b</a>

Kotone









Change his tie into a stripe

Change the place in the beach

Turn blue to pink



#### **Student Example**

Ayu

Add fireworks to the sky



Add some koalas to the sky



Add many fruits to the sky



**Griffith**UNIVERSITY Queensland, Australia

#### **Student Example**

#### Mizuki









Original painting

Make his jacket out of leather
Make him smile

Put an aloha shirt on him

Winterize the background



### **Student Example**

Ayu











# Paint by text - English Language Skills

#### Start with simple instructions and check the basics

- Get student suggestions and/or preteach some useful words
- Start with one simple instruction
- Check spelling
- Discuss ambiguity





#### Al takes things literally

- Write positive prompts describe what should be present, not what should be missing.
- "A man without a beard" will result in a bearded man. If it is in the prompt, it is likely to be mapped.
- So write "a clean-shaven man" for pictures with predictably cleanshaven men





#### Vocab

#### Concrete vs abstract words

- concrete: koala, bicycle, sushi, spaghetti, fire truck (more predicable)
- abstract: hope, happy, success (more diverse results)

Build up instructions

Start with one word, then build up

Give a few examples to start with:

Turtle, Umbrella, Christmas, gift, purple ribbon, in Tokyo, night time...





#### Grammar

- Prepositions above, next to, besides, from, in, out, under
- Use keywords not full sentences or complex instructions

**Compare and contrast** 









Make his jacket fish skin



nut a library book in the picture



place him on the moon



make it a dance party



nut a truck in the background

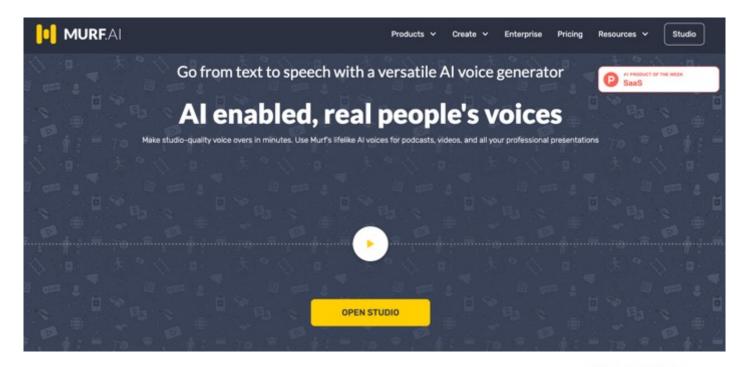


# MURF Al Text to Voice





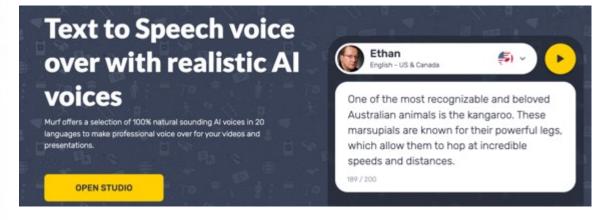
# Murf Al – Al Text to Speech

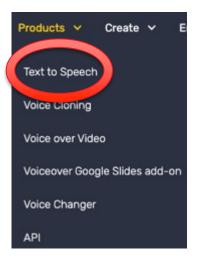


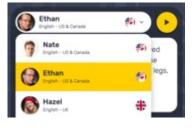




### Murf Al – Text to Speech



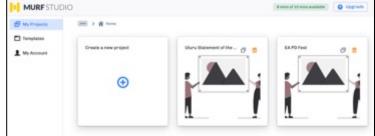






#### Murf Al - Studio





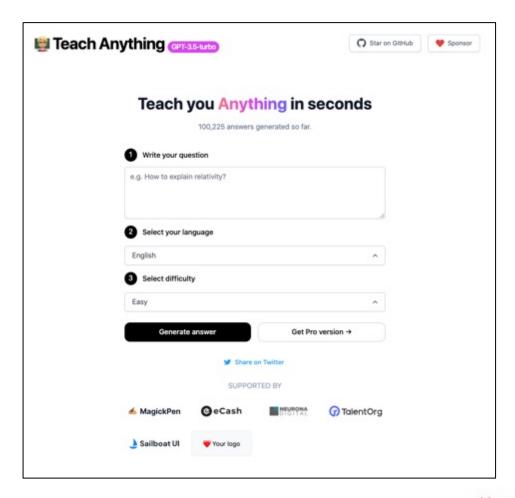




# **TEACH ANYTHING**



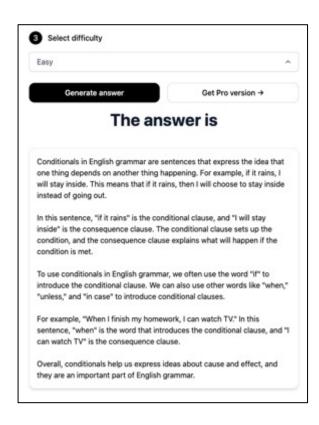
#### **Teach Anything**

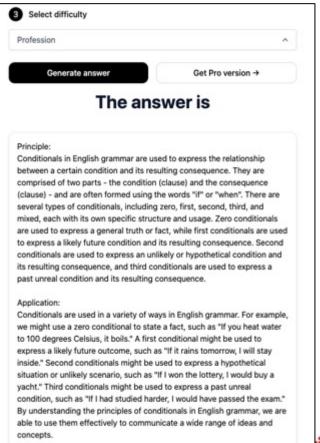






#### Q: How do you use conditionals in English grammar?



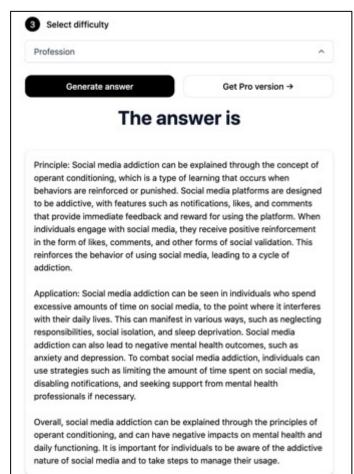




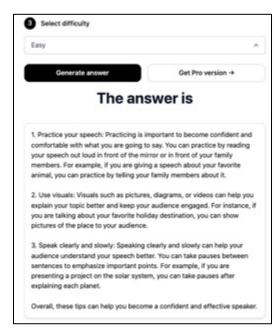


#### Q: How to explain social media addiction?

Easy	
Generate answer	Get Pro version →
The answer is	
Social media addiction is when someor social media, such as Facebook, Instag really like playing a game on your table even when you should be doing somet outside.	gram, or Twitter. It's like when you t or phone, and you keep playing it
For example, imagine you have a friend tablet. They play it all the time, even who ther things like eating dinner or going	hen they are supposed to be doing



#### Q: What are the top three tips to improve an oral presentation



#### Principles:

- 1. Clear Structure: The first principle of improving an oral presentation is to have a clear structure. This means that you should organize your presentation in a logical manner, with a clear introduction, main body, and conclusion. You should also use appropriate transitions between sections to help the audience follow your ideas. Having a clear structure will help you to stay on track and avoid rambling, which can make your presentation confusing and ineffective.
- 2. Engaging Delivery: The second principle of improving an oral presentation is to have an engaging delivery. This means that you should use a variety of techniques to keep your audience interested and focused on your message. Some techniques you can use include using visual aids, telling stories, and using humor. You should also use appropriate body language and tone of voice to convey your message effectively.
- 3. Audience-Centric Approach: The third principle of improving an oral presentation is to have an audience-centric approach. This means that you should focus on the needs and interests of your audience, and tailor your presentation to meet those needs. This can include using examples and analogies that are relevant to your audience, and asking questions to engage them in the discussion. By taking an audience-centric approach, you can ensure that your presentation is relevant and engaging for your audience.

#### Applications:

- Create an Outline: To apply the first principle of having a clear structure, create an outline of your presentation before you begin. This outline should include the main points you want to make, as well as any supporting information you want to include. You can use this outline to guide you as you prepare your presentation, and to keep you on track during your delivery.
- Use Visual Aids: To apply the second principle of having an engaging delivery, consider using visual aids such as slides or handouts. These can help to illustrate your points and keep your audience engaged. Be sure to use visual aids sparingly, however, as too many can be overwhelming and distracting.
- 3. Know Your Audience: To apply the third principle of having an audience-centric approach, take the time to get to know your audience before your presentation. Find out what their interests and needs are, and tailor your presentation accordingly. You can also ask questions during your presentation to engage your audience and ensure that they are following along. By taking these steps, you can ensure that your presentation is relevant and engaging for your audience.

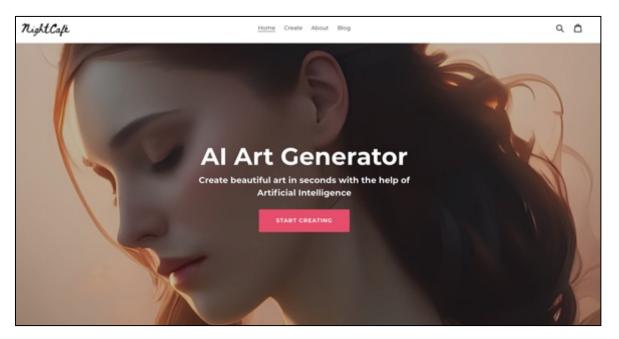




# NIGHT CAFÉ Image Generator



#### **Night Cafe**

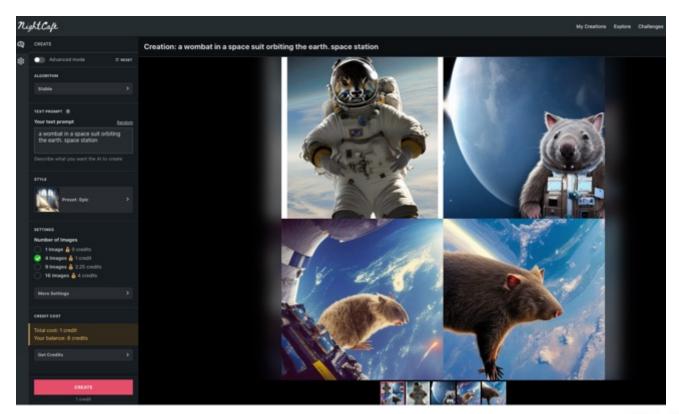


Email Sign up
5 credits per day

4 images = 1 credit

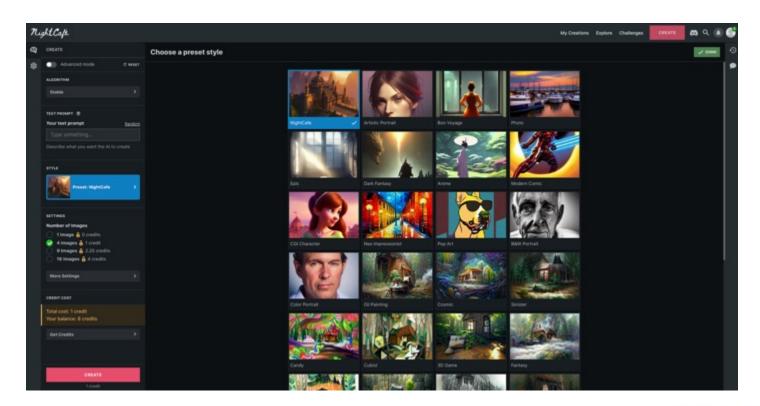


#### **Nightcafe**





#### **Night Cafe**





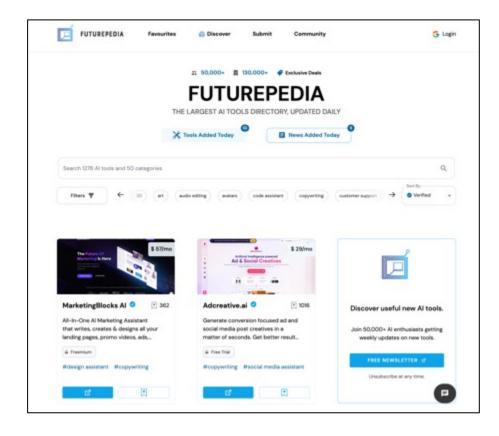
#### **NightCafe**



In the future, the world's have change. People have destroying the environment for so long and animals have no where. Many issues cause aminal problem and climate changes like emissions, cutting trees and habitat all gone. The effects are animals have no food or habitat and are lowering numbers.

But against extinction, the animals live. In the future, the sea animals are the kings. All water goes up and the world is all oceans seas. The fish and whale take over and live are happy to survive in underwater world with no people. It is a new future for animals. by Tony

#### Futurepedia – for all your Al needs!





### **Summary**

Which tool was most interesting for you?

- Paint by Text Image editor
- Murf Al text to voice
- Teach Anything Q&A
- Night Café Image generator
- Futurepedia Al tool directory



# Thank you Have fun using Al in your class



#### Nina Ginsberg

Bicycles Create Change.com e: n.ginsberg@griffith.edu.au



